OEE Studio Tool Tip

Trends – Time & Frequency Loss Charts(v4.4)

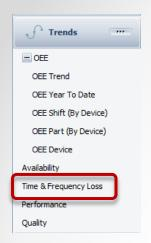
Deb-Tech Systems, Inc. & Production Improvement Systems Ltd.

Debbie.Olk@DebTechSystems.com

Russell@ProductionImprovement.com

815.988.5534

Updated May 2, 2019

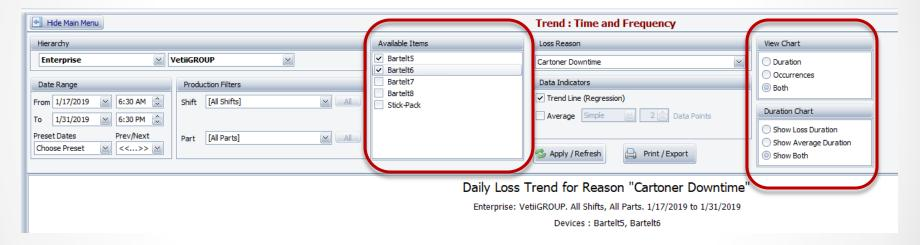


Trends – Time & Frequency Loss Charts

Optional selectors to view one or more Devices.

Optional selectors to view specific Trends and Durations.

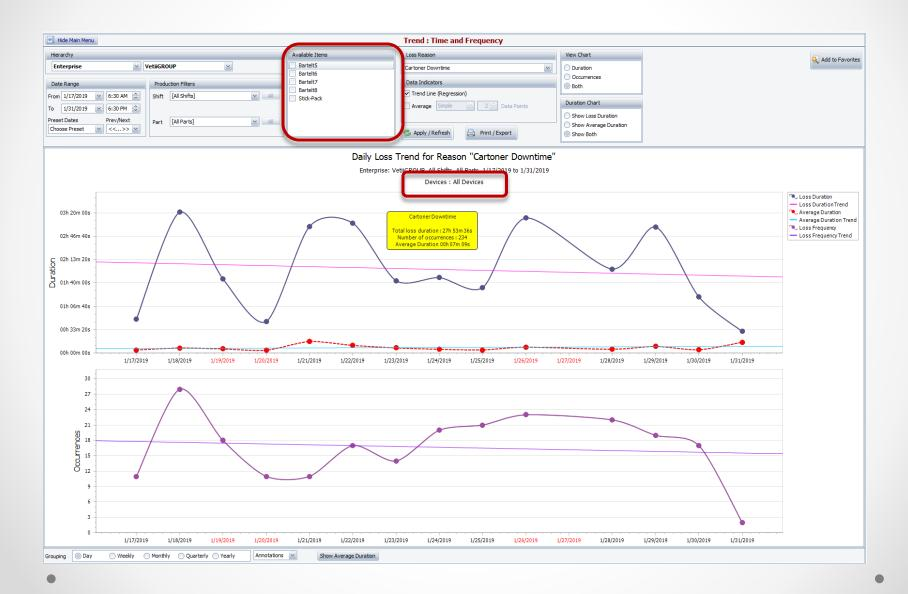
The next couple of pages will show the differences.



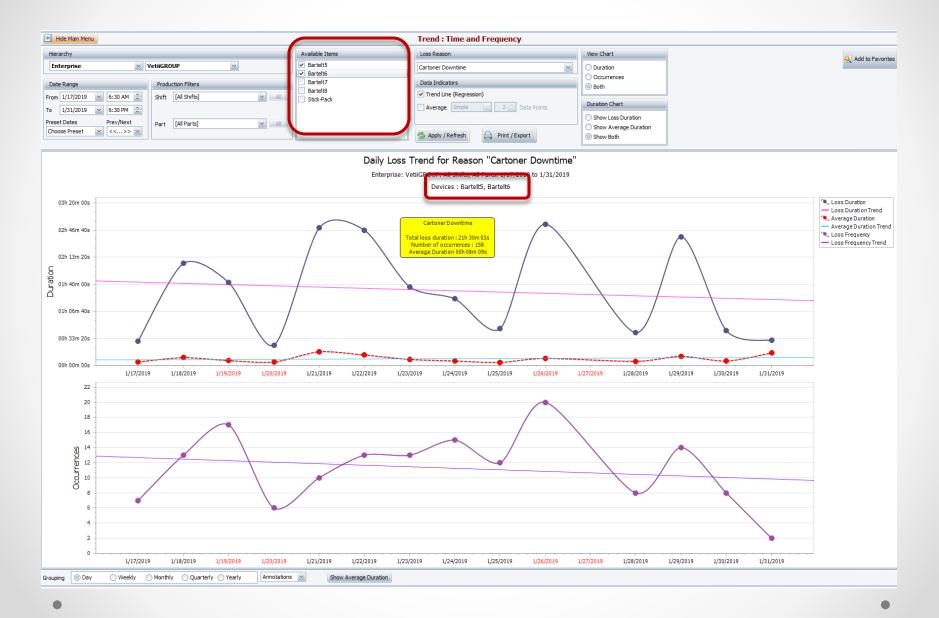
There are three option boxes.

- NEW Available Items provides the ability to select one or more devices.
- View Chart is used to select which Chart you want to see.
- Duration Chart is used to select which trend lines to see in the Duration Chart. More
 information about these views can be found here ~
 http://oeestudio.com/images/TrendReports/OEEStudio-Trends-TimeFrequencyLossCharts.pdf

All Devices



Selected Devices



OEE Studio v 4.4

In order to support the Vorne v1.3.x firmware, you must upgrade to the latest

XL Bolt-on Data Collector version 1.8.9.5

http://www.sulzerconsulting.com/downloads/vorne/XL Bolt-On Data Collector.zip

Version 4.x of OEE Studio supports all versions of Vorne XL device v1.x firmware.

Smart Installation

http://www.oeestudio.com/installs/release/v4/setup/InstallOEEStudio.exe

If you have questions or need assistance, please contact either Debbie Olk (OEE Studio, OEE Alert, ERP integration)

Debbie.olk@debtechsystems.com

or

OEE Studio, OEE Alert and XL Bolt-On Data Collector are part of the Marketing brand of jim@sulzerconsulting.com

Vetii GROUP